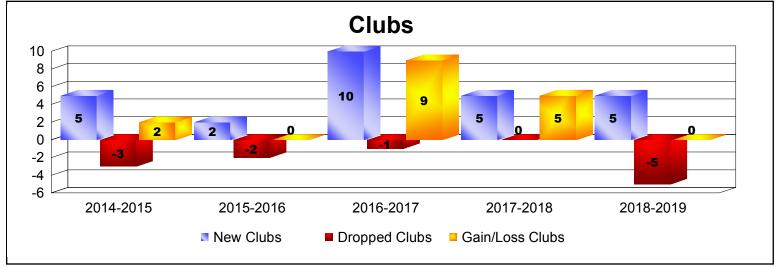
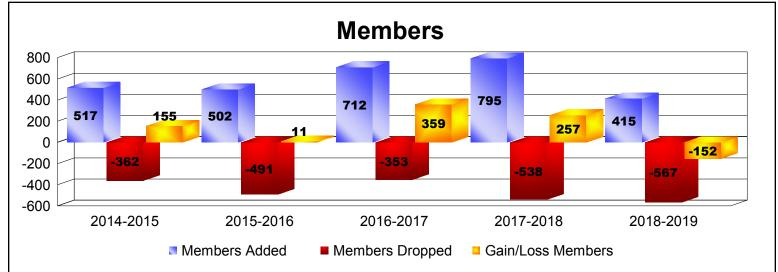
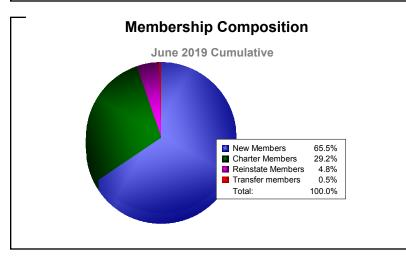
District 354 A

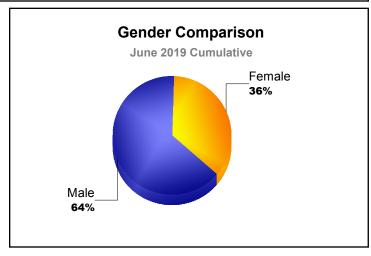
As of June 2019 Cumulative

Year	New Clubs	Dropped Clubs	Gain/ Loss Clubs	New Members	Charter Members	Reinstate Members	Transfer Members	Total Member Added	Total Members Dropped	Gain/ Loss Members
2014-2015	5	-3	2	329	154	19	15	517	-362	155
2015-2016	2	-2	0	360	97	44	1	502	-491	11
2016-2017	10	-1	9	443	249	17	3	712	-353	359
2017-2018	5	0	5	572	207	16	0	795	-538	257
2018-2019	5	-5	0	272	121	20	2	415	-567	-152
Average	5	-2	3	395	166	23	4	588	-462	126









MBR0065 Page 1 of 1 10/3/2019 3:09:13PM